

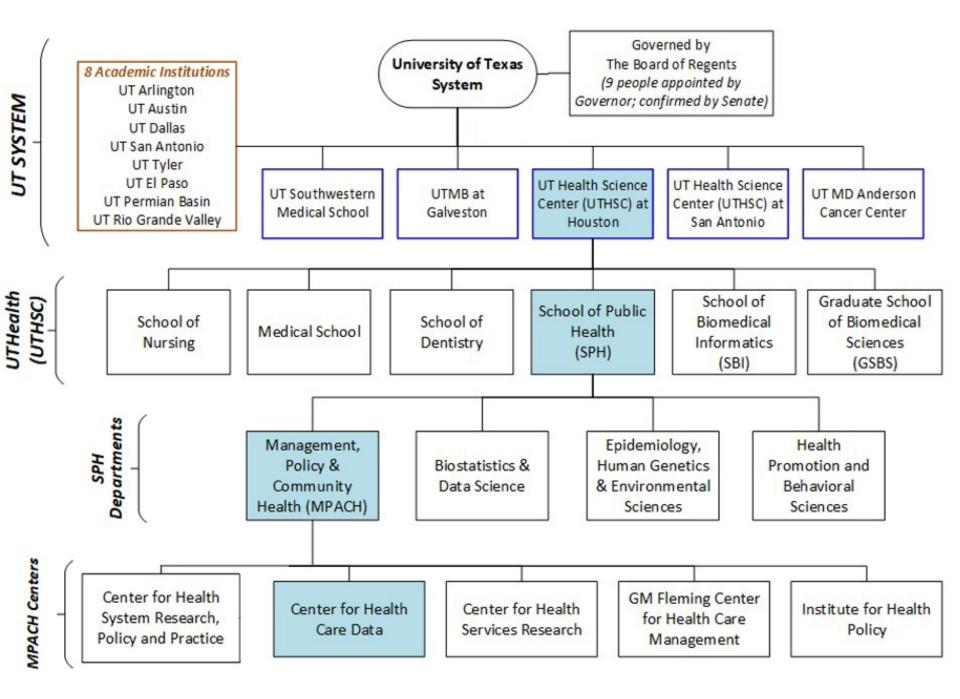
All-Payer Claims Database (APCD) of Texas Submitter Feedback Forum

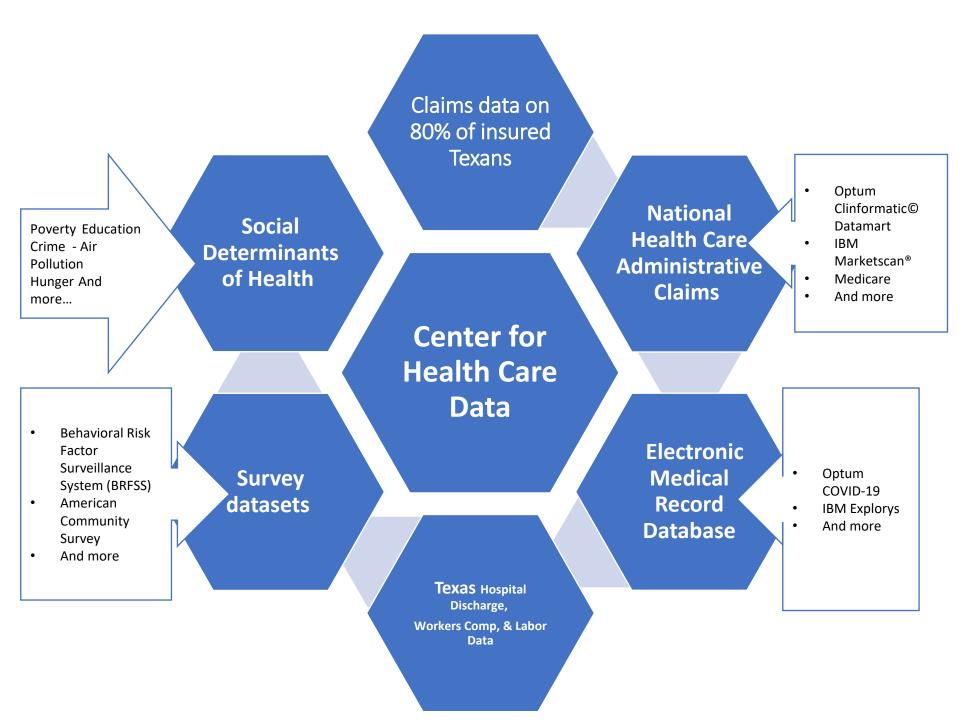
UTHealth School of Public Health Center for Health Care Data

November 18, 2022



- Welcome and Housekeeping
 - Thank You!
 - Please place your audio on mute.
 - Slides and notes will be made available on our website
- Submitter Forum Schedule
- Agenda
 - ◆ Introduction to UTHealth CHCD and TX-APCD Team
 - Overview
 - Submitter Feedback and Questions
 - Please submit questions in the chat







- Center for Health Care Data
 - Co-Directors
 - Dr. Trudy Krause
 - Dr. Cecilia Ganduglia Cazaban
- TX-APCD Staff
 - ◆ Lee Spangler, Executive Director
 - Jonathan D. York, Senior Program Manager
 - ◆ Joseph Harrison, Data Manager
 - Jodie Nassar, Manager, Data Operations

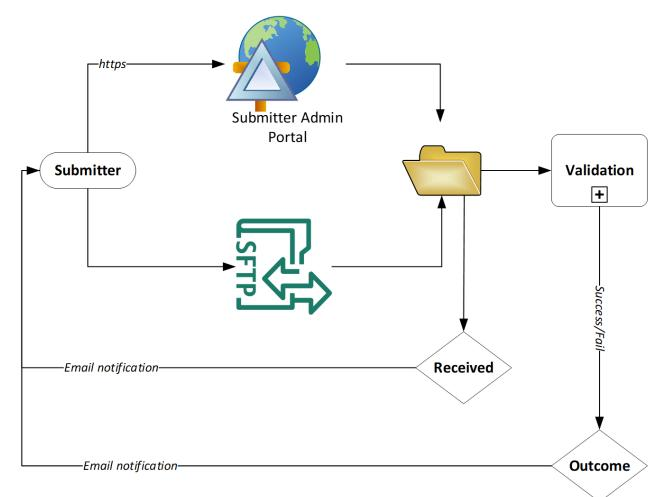


- Texas APCD Website: <u>https://go.uth.edu/txapcd</u>.
 - Common Data Layout (CDL)
 - Data Submission Guide (DSG)
 - Technical Guide
 - FAQs
- Questions or Problems, please submit a ticket going forward:
 - TXAPCD.ORG > Help > My Tickets > New Ticket
- Registration finalized when you receive:
 - Submitter Code
 - Payor Code
 - Encryption Key



TESTING

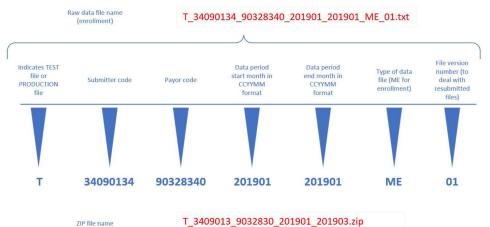
Overview of flow in section 2.5 of the Technical Guide





PRECONDITIONS FOR TESTING

- TACC account (at least one)
 - MFA configured on TACC account used to submit
- Codes required for data file generation
 - Submitter code (organization identifier up to 8 characters)
 - Payor code (unique number 8 digits starting with 2)
- Encryption code
 - Must be used to encrypt file before submitting
- Correct file names (refer to section 5.1 of the Technical Guide)





- Use the correct CDL at https://go.uth.edu/txapcd
- Make sure that each data file has a header and a trailer record and that the information in these records are consistent with the data in the file
- ALL fields must be accounted for in each data file
 - ◆ Eligibility/enrollment 108 fields
 - Provider 30 fields
 - ◆ Medical 165 fields
 - ◆ Pharmacy 73 fields
 - ◆ Dental 88 fields
- Use consecutive "|" pipes to indicate null values (see section 5.2 in Technical Guide
- Follow CDL guidelines on the formatting of data in each field (for example, money values should be formatted in cents - \$100.45 should be sent as 10045 – no dollar sign, no comma, no period)



SFTP CONNECTION INFORMATION

- ◆ Can be found on page 32 of Technical Guide
 - Protocol: SFTP
 - Host: secure.corral.tacc.utexas.edu
 - Port: 22 (default)
 - User: [TACC user id]
 - Password: [TACC user password]
 - TACC token: [code from MFA app]
 - Local directory: [location on your local network]
 - Remote directory: /corral-secure/projects/APCD/submissions
- ◆ ALL SUBMITTERS UPLOAD FILES TO THE SAME DIRECTORY



WHAT TO EXPECT AFTER SUBMITTING TEST FILE

- Two emails:
 - TX-APCD: Submission Receipt Notification accepted/rejected
 - Validates the structure of the archive and reconciles with registration information
 - TX-APCD: Submission Validation Notification passed/failed
 - Validates the structure of each data file and validates the actual data in each file
 - Generates up to six reports (html files attached to email)
 - File consistency (header/trailer validation)
 - Eligibility/enrollment
 - Provider
 - Medical
 - Pharmacy
 - Dental

FORMAT OF THE VALIDATION REPORT

The University of Texas Health Science Center at Houston

School of Public Health

great_expectations Home / Validations / provider_suite / 20221111-152425_

Expectation Suite: provider_suite

_202210_202210_provider_suite / 2022-11-11T15:26:09Z

Expectation Validation Result

Evaluates whether a batch of data matches expectations.

Actions		
Validation Filter:		
Show	Failed Only	
All	Chily	

Table of Contents

Overview

provider_specialty

Evaluated Expectations	44
Successful Expectations	43
Unsuccessful Expectations	1
Success Percent	≈97.73%

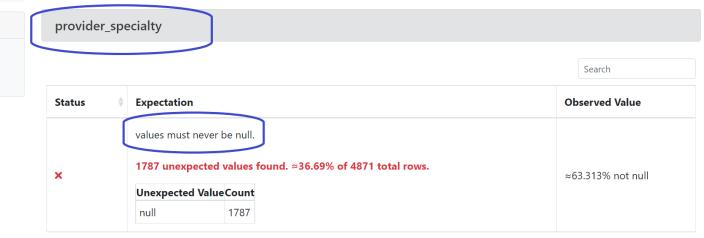
Show more info...

Overview

Data asset: None

Status: × Failed

Statistics





Questions?

School of Public Health

- Questions -
 - Please submit via chat.